QUICKSTART GUIDE



EXTERIOR GIGABIT POE EXTENDER

OUTREACH®

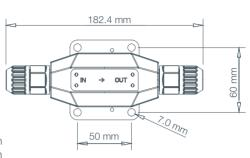
MAX G XT

DIMENSIONS AND MOUNTING HOLES

Mounting plate is 64mm x 74mm x 2mm. Enclosure is 100mm x 50mm x 30mm.

WARNING | Exposure to strong direct sunlight may heat the product beyond its operating specification, shade where possible.

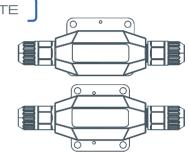
WARNING | Do not mount the product within a second outdoor enclosure. Thermal insulation combined with solar heating may result in high internal temperatures.







- Attach the product to the mounting plate using the two screws supplied.
- The plate can be attached in two different orientations to suit the installation.




NB Ensure nothing can push on the connectors and that the cables are supported and not in tension. Mount the product horizontally where possible.

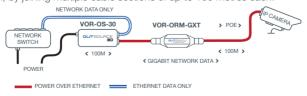
ETHERNET AND POE EXTENSION



- To extend Gigabit Ethernet with POE, use OUTREACH Max G XT to connect cable sections of up to 100 metres.
- OUTREACH devices use standard Cat 5e/6 type Ethernet cable and RJ45 connectors, with auto-detect rate and crossover.
- OUTREACH Max G XT should be connected to POE-compatible equipment **only**.



Two or more OUTREACH Max G XT devices may be used to create full-bandwidth connections over 200m, by joining multiple cable sections of up to 100 metres each.



OUTSOURCE and OUTSOURCE Plus are 802.3af/at-compliant injectors and may be connected to add or increase power for maximum power and range extension.

[MAXIMUM RANGE]

MAXIMUM RANGE FOR CAMERA POWER UP TO (WATTS)								
POE SOURCE	4W	7W	13W	25W	40W	51W	62W	71W
IEEE 802.3af switch	300m	300m	200m	n/a	n/a	n/a	n/a	n/a
IEEE 802.3at switch	300m	300m	300m	300m	n/a	n/a	n/a	n/a
OUTSOURCE 30	300m	300m	300m	300m	n/a	n/a	n/a	n/a
OUTSOURCE 90	300m	300m	300m	300m	300m	250m	200m	200m

CABLE GASKET SIZES

Check the cable gasket fit. For wider cables, the gasket can be removed and replaced. Two alternative sizes of gaskets are included.











CABLE GASKET	CABLE DIAMETER	EXAMPLE CABLE
Black (fitted)	4.7 - 6.5mm	Cat 5e UTP, Cat 6 UTP
Green	6.0 - 7.8mm	Cat 5e, Cat 6 STP, Cat 6a
Red	7.0 - 9.0mm	Double Shielded, older Cat 6a

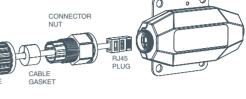
FITTING CONNECTORS 1

Fit the cable cover parts over the cable, loosely assembled or separately in the order shown:

Fit a standard (shielded or unshielded)
RJ45 plug to the cable, and connect
it to the product.



NB do not use strain reliefs or moulded connectors.



OUTREACH Max G XT should be connected

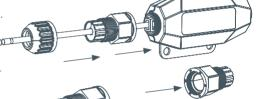
to POE-compatible equipment only.

FITTING CONNECTORS 2

Connect the RJ45 plug to the product.

NB Check the RJ45 plug clicks into place securely.

Fit the cable casket into the connector nut if it is not already in place.



NB Check the cable gasket is fully inserted

NB Check the red O-ring is present

0

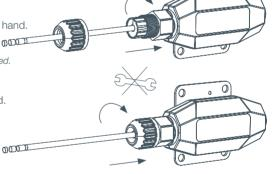


Tighten the connector nut firmly by hand.

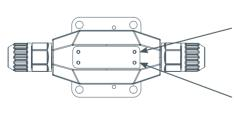
NB The connector nut should nearly contact the enclosure when fully tightened.

| Tighten the cable nut firmly by hand.

NB The cable nut should contact the connector when tightened. The cable gasket should compress firmly around the cable without bulging or rippling.



LED INDICATORS



NB OUTREACH MAX G XT is transparent to POE, and will power up when **both** the POE and the powered device are connected.

OUTREACH	MAX G XT
. ==	=

LED	FUNCTION
RJ45 Green Blink = Flash = On =	Power / Speed Power good 10Base-T/100Base-TX 1000Base-T
RJ45 Yellow On = Flash =	Link / Activity Link Established Network Activity

FCC CERTIFICATION

This Device Complies with Part 15 of the FCC Rules. Operation is subject to the following two conditions: (1) this device may not cause harmful interference, and (2) this device must accept any interference received, including interference that may cause undesired operation. NOTE: This equipment has been tested and found to comply with the limits for a Class A digital device, pursuant to Part 15 of the FCC Rules.

These limits are designed to provide reasonable protection against harmful interference when the equipment is operated in a commercial environment. This equipment generates, uses, and can radiate radio frequency energy and, if not installed and used in accordance with the instruction manual, may cause harmful interference to radio communications. Operation of this equipment in a residential area is likely to cause harmful interference in which case the user will be required to correct the interference at their own expense.

Surge Protection

All Veracity products have been independently tested to verify their resilience to the stringent immunity levels of international standards. Users should note that no electronic equipment can be guaranteed to be completely protected at levels beyond the defined standard; therefore product warranty cannot include damage to products which has been caused by surges exceeding those of the standards specified, for example lightning strike activity. It is the user's responsibility to implement relevant surge protection measures, as appropriate to the installation. This may include the fitting of additional surge protection devices where required.

Veracity UK Ltd. Prestwick International Aerospace Park, 4 Dow Road, Prestwick, KA9 2TU. UK

Veracity's Authorised Representative in the EU (as required by EU law for CE marked goods) is: Comply Express Unipessoal Limitada, StartUp Madeira, EV141, Campus da Penteada, 9020 105 Funchal, Portugal.

© Veracity UK Ltd 2024 QSG DV1.6EN OUTREACH Max GXT is a registered trademark of Veracity UK Ltd

